Other Sources

If you have any "Expert Additions" (Studies that were not found by AutoLit, but should be included in screening and subsequent steps), that are indexed on PubMed, you can manually add them to your Nest. There are two ways to add individual references

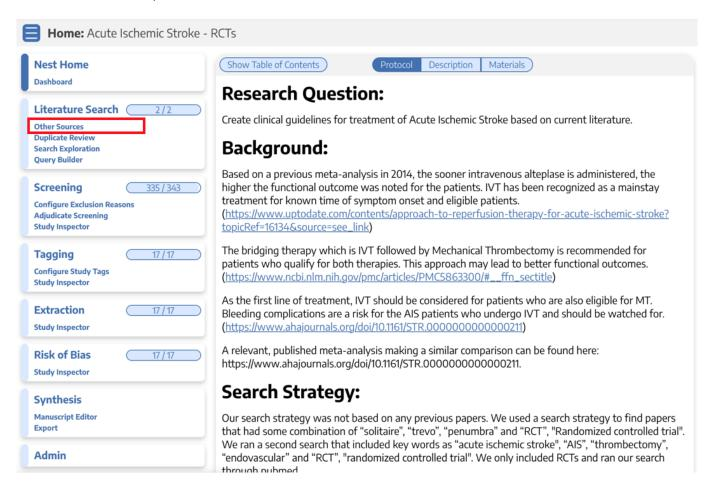
- 1. Entering the PubMed ID (PMID) or DOI
- 2. Entering the study information and URL.
- 3. Uploading the full texts.

We recommend using PMID or DOI.

I. Add References using Unique Identifiers (DOI or PMID)

1. Navigate to Individual References

From the Nest menu, select "Other Sources"



2. Search for the study to find the DOI

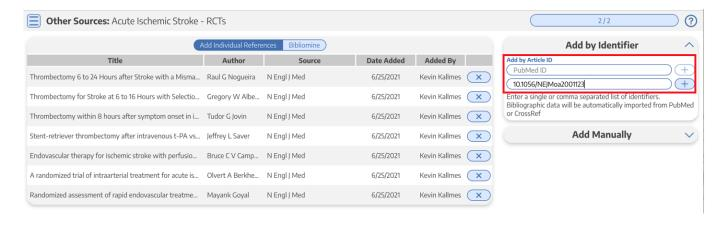
20:22

In a separate tab, search for the study copy the DOI or PMID.



3. Add by DOI or PMID

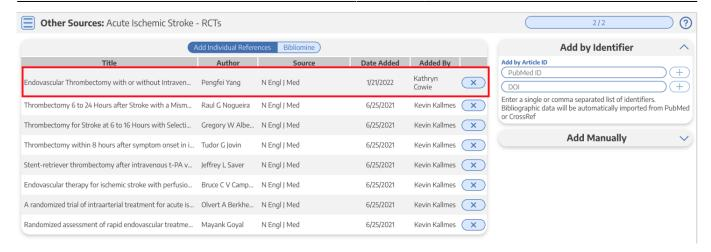
Return to Nested Knowledge, insert the PMIDs or DOIs and click on the plus sign.





You can add multiple studies at once by listing the DOIs or PMID separated by commas.

Your reference will appear at the top of the page.

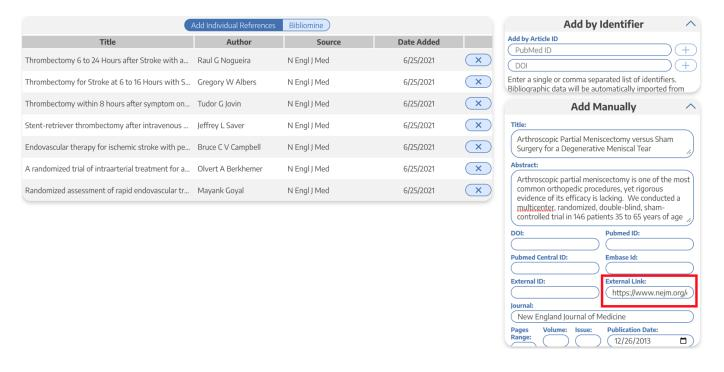


II. Add References using the URL

For clinical trials, news articles, and other data sources that lack a PMID, you can enter information manually.

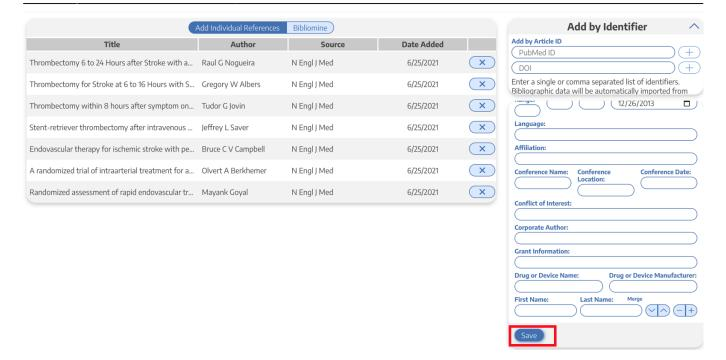
1. Fill in Study Information

To fill in the study manually, you have fill in the title, at least one author, and a link.

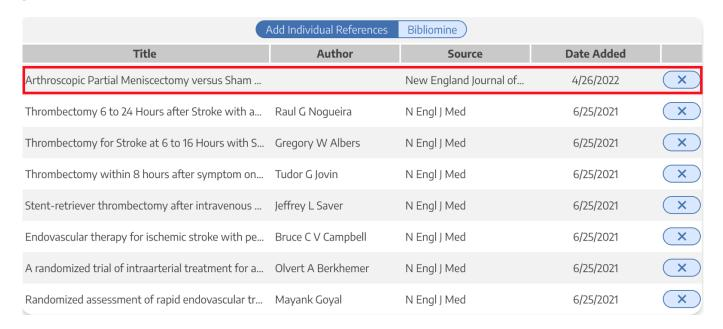


2. Add Reference

Click the "save" button.



Your reference will appear on the left.



Return to Search Instructions

III. Upload Batch of Full Texts:



From:

https://wiki.nested-knowledge.com/ - Nested Knowledge

Permanent link:

https://wiki.nested-knowledge.com/doku.php?id=wiki:autolit:search:manualaddition&rev=1666124536

Last update: 2022/10/18 20:22