{NESTED}

Sign in or Sign Up

Steps to Create an Account:

1. Go to the Nested Knowledge homepage

Go to nested-knowledge.com and click the Sign Up in the top right corner.

This will take you to the Sign Up page, where you can fill out your First and Last Name, and view our Terms of Service:

KNOWLEDGE	Sign Up *First Name:	What our customers say:		
		Where multiple people can contribute to and view all parts of the fit review without the need to email documents back and forth and things getting lost in the shuffle. Dr. Jillienne Touchette, PhD CEO, Superior Medical Experts I came into my first training session and the first thing that stuck out to me was how user-friendly the software is. Within a 10-5 minute span of training, I was able to pick up the platform and felt comfortable enough to get my feet wet and jump in. Dr. Cautam Adusumilit, MD Stanford Neurosurgery Resident		
		researchers around the world: EXERCISED EXERCISED EXERCISED EXERCISED EXERCISED EXERCISED EXERCISED EXERCISED EXERCISED EXERCISED EXERCISED EXERCISED EXERCISED EXERCISED EXERCISED EXERCISED EXERCISED EXERCISED EXERCISED EXERCISED EXERCISED EXERCISED EXERCISED EXERCISED EXERCISED EXERCISED EXERCISED EXERCISED EXERCISED EXERCISED EXERCISED EXERCISED EXERCISED EXERCISED EXERCISED EXERCISED EXERCISED EXERCISED EXERCISED EXERCISED EXERCISED EXERCISED EXERCISED EXERCISED EXERCISED EXERCISED EXERCISED EXERCISED EXERCISED EXERCISED EXERCISED EXERCISED EXERCISED EXERCISED EXERCISED EXERCISED EXERCISED EXERCISED EXERCISED EXERCISED EXERCISED EXERCISED EXERCISED EXERCISED EXERCISED EXERCISED EXERCISED EXERCISED EXERCISED EXERCISED EXERCISED EXERCISED EXERCISED EXERCISED EXERCISED EXERCISED EXERCISED EXERCISED EXERCISED EXERCISED EXERCISED EXERCISED EXERCISED EXERCISED EXERCISED EXERCISED EXERCISED EXERCISED EXERCISED EXERCISED EXERCISED EXERCISED EXERCISED EXERCISED EXERCISED EXERCISED EXERCISED EXERCISED EXERCISED EXERCISED EXERCISED EXERCISED EXERCISED EXERCISED EXERCISED EXERCISED EXERCISED EXERCISED EXERCISED EXERCISED EXERCISED EXERCISED EXERCISED EXERCISED EXERCISED EXERCISED EXERCISED EXERCISED EXERCISED EXERCISED EXERCISED EXERCISED EXERCISED EXERCISED EXERCISED EXERCISED EXERCISED EXERCISED EXERCISED EXERCISED EXERCISED EXERCISED EXERCISED EXERCISED EXERCISED EXERCISED EXERCISED EXERCISED EXERCISED EXERCISED EXERCISED EXERCISED EXERCISED EXERCISED EXERCISED EXERCISED EXERCISED EXERCISED EXERCISED EXERCISED EXERCISED EXERCISED EXERCISED EXERCISED EXERCISED		

2. Select a login method

When you hit Continue, a new tab will open:

	♦ Sign up Nested Knowledge - Google Chrome — □ ×		
	nested-knowledge.us.auth0.com/u/signup?state=hKFo2		
	{NESTED} KNOWLEDGE		
Sign Up	Welcome		
*First Name: Jade *Last Name:	Sign Up to Nested Knowledge to continue to Nested Knowledge.		
 T ✓ I accept the terms of service 	Email address		
Continue First review is free • No credit card required	Password		
Already have an account?	Continue		
	Already have an account? Log in		
	OR		
	G Continue with Google		

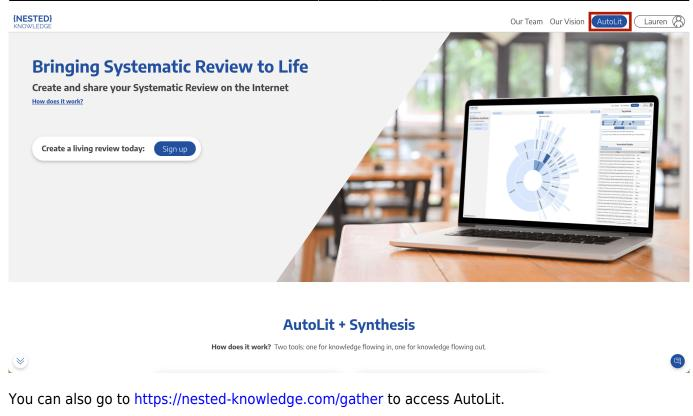
You have two options when creating an account:

A) Sign Up by Creating an Account: To sign up without using GMail/Google credentials, enter your email address and a password then Continue.

B) Sign Up with Google: If you would like to use your GMail/Google credentials to log into Nested Knowledge, select the "Continue with Google" option and follow the instructions.

3. Continue to AutoLit

Next to your name, click the "AutoLit" button.



$\leftarrow \ \ \rightarrow \ \ C \ \ \nabla$	a nested-knowledge.com/gather	*
{NESTED} KNOWLEDGE	Our Team	Our Tools Enterprise Lauren
		AutoLit
	Please sign in to view this page	Manage Account Sign Out
		Sign out

4. Select or Create a Nest

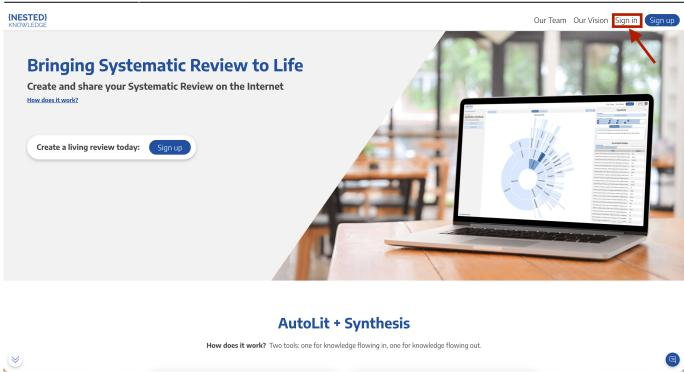
From the AutoLit Homepage, you can either select a current Nest to edit or Create a new project.

Steps to Log into an Existing Account:

1. Go to the Nested Knowledge homepage

If you have previously created your account, simply go to <u>nested-knowledge.com</u> and sign in using the button at the top right corner.

Last update: 2022/09/30 23:54



Select method of sign-in:

- If you signed up using your Google/GMail credentials, Click "Continue with Google"
- If you signed up using credentials you entered yourself, enter your email and password and click "Continue"

ESTED} OWLEDGE		Our Team Our Vision Sign in Sign up
	log in to Nested Knowledge	
	nested-knowledge.us.auth0.com/u/login?state=hK	
Bringing Systematic Review t Create and share your Systematic Review on the Int		10 0 2 2 2 2
How does it work?	Welcome	Even intere C de la constance
	Log In to Nested Knowledge	
Create a living review today: Sign up	Email address	
	Password (2)	
	Forgot password?	Manager and Annual Annua
	Continue	
	Don't have an account? Sign up	Contraction of the second seco
	OR	
	G Continue with Google	
How does it wor	k? Two tools: one for knowledge flowing in, one for knowledg	e flowing out.
9		

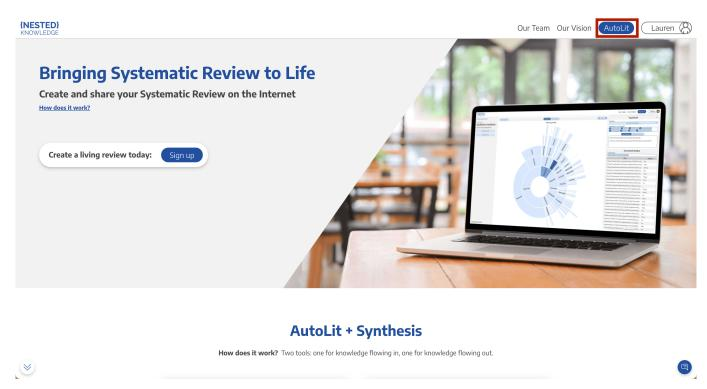
Choose the account you used to create your NK account.

	Sign in - Google Accounts	
Bringing Systematic Review t	G Sign in with Google	
Create and share your Systematic Review on the Int How does it work?	Choose an account to continue to auth0.com	
Create a living review today: Sign up	Lauren Siegel lauren.siegel@nested-knowledge.com	
	(2) Use another account	And the second sec
	To continue, Google will share your name, email address, language preference, and profile picture with auth0.com.	
	English (United States) 👻 Help Privacy Terms	
How does it work	? Two tools: one for knowledge flowing in, one for knowledge	flowing out.

Once you have selected your account, the page will automatically sign you in.

2. Navigate to AutoLit

Next to your name, click the "AutoLit" button



You can also go to https://nested-knowledge.com/gather to access AutoLit.

Last update: 2022/09/30 23:54	wiki:sign_in_to_autolit https://wiki.nested-knowledge.com/doku.php?id=wiki:si	gn_in_to_autolit&rev=1664582070
\leftrightarrow \rightarrow C \triangle intersted-knowled	ige.com/gather	*
{NESTED} KNOWLEDGE	O Please sign in to view this page	ur Team Our Tools Enterprise Lauren () AutoLit Manage Account Sign Out

3. Select or Create a Nest

From the AutoLit Homepage, you can either select a current Nest to edit or Create a new project.

From: https://wiki.nested-knowledge.com/ - Nested Knowledge Permanent link:

https://wiki.nested-knowledge.com/doku.php?id=wiki:sign_in_to_autolit&rev=1664582070

Last update: 2022/09/30 23:54