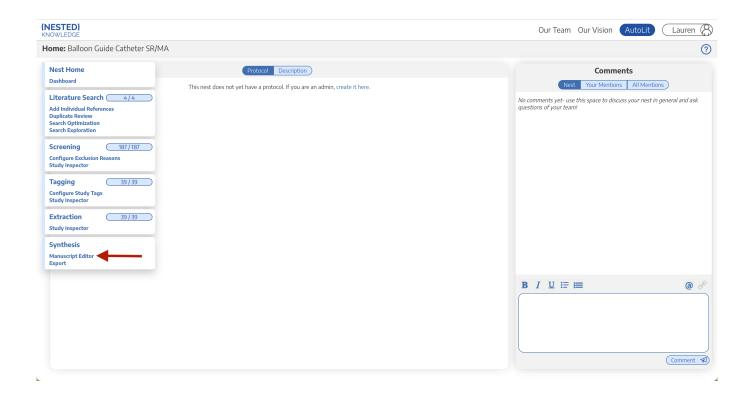
2024/05/16 06:23 1/4 Manuscript

Manuscript




The Manuscript Editor page allows your team to draft a manuscript within the NK software!

1. Navigate to "Manuscript Editor"



2. Start Typing

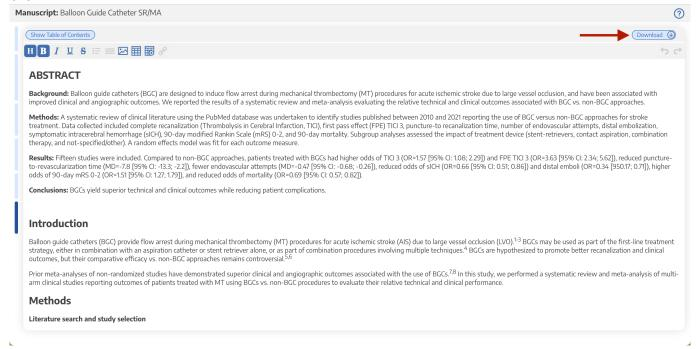
You can insert headings, bullet points, and images.



Select "Show Table of Contents" to add a table of contents automatically generated based on headings.

At this time, only one person can edit the manuscript at a time. If multiple users make edits, their changes may be overwritten. ...Don't worry, we plan to support collaborative editing in the future and you can track. our progress

Manuscript editor saves automatically. When you are done writing, export as a Word document in 1-click.

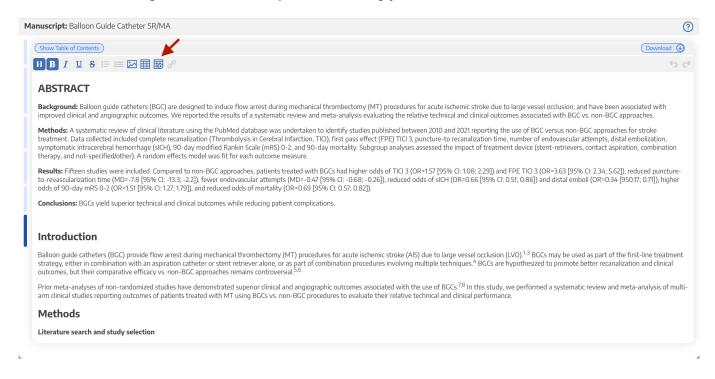


3. Insert Updatable Tables

To insert an updatable table, select the table icon with the plus sign. When the included studies and

2024/05/16 06:23 3/4 Manuscript

collected data change, the tables will update accordingly.



Example:

Insert Updatable Table

Updatable tables allow you to define tables populated with living data from this Nest, meaning the table will update when records are updated, added, or deleted. Specify the type of data, columns, and filters for your table:

Table of:



Insert Updatable Table

Updatable tables allow you to define tables populated with living data from this Nest, meaning the table will update when records are updated, added, or deleted. Specify the type of data, columns, and filters for your table:



4. Add Citations and Manage References

To learn how to add in-text citations and manage references, see instructions here.

